

EMR Dashboard - Nursing/Midwifery

Digital Health Quick Reference Guide

This Quick Reference Guide will explain how to:

Access and view EMR Dashboard - Nursing/Midwifery.

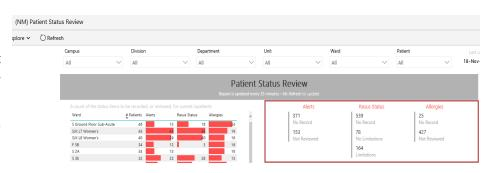
1. Can be accessed via the EMR



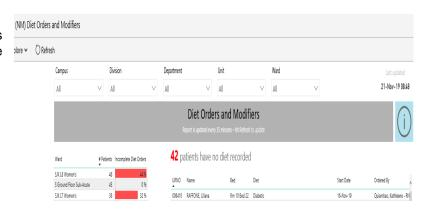
- 2. Or Go to Map 2.0 Click on EMR reports
 - **a.** You can filter by **campus**, **division**, **unit**, **ward**. (Blue information button provides the definitions)



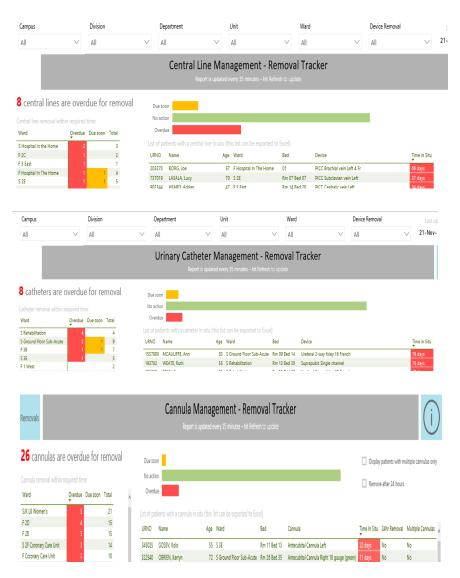
- 3. Patient Status review dashboard tracks the review & completion of patient alerts, allergies and resuscitation status of current in- patients.
- Resuscitation status also displays patients with resuscitation limitations in place



Diet orders & Modifiers dashboard tracks patients who have no diet order entered into the EMR



6. Cannula management, Central Line management & Catheter management dashboards displays a list of active cannulas, central lines & urinary catheters and which ones are due for removal

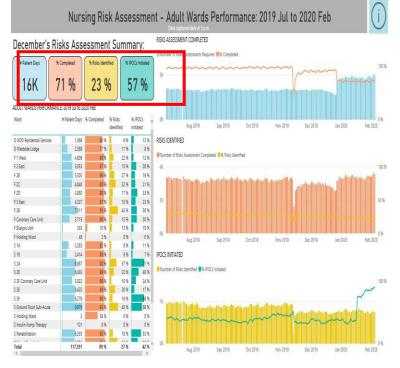


7. Nursing Risk Assessment dashboard displays the patients with outstanding risk assessments, risks identified and corresponding IPOCS initiated

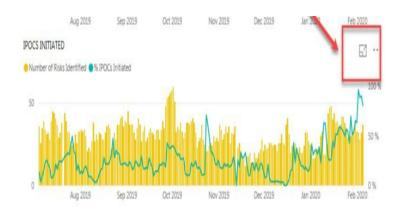


8. Historical Performance – This dashboard displays the historical performance since the dashboards were created

The running dateline displays the performance on each given day at 3pm since the dashboards were created. Hover over the specific date to see completion rates for that day.



9. Use the expand icon to focus on individual reports



10. COVID Nursing Risk Assessment – This dashboard displays the patients with outstanding COVID risk assessments

